## SDI RIVA LIGHT CURE/HV



Isolate tooth, prepare cavity. Apply Riva Conditioner for 10 seconds, wash and remove excess water.





Wash thoroughly.





Remove excess water. Keep moist.





Activate the capsule by pressing down. Only activate prior to mixing.



Immediately mix in a triturator for 10 seconds.



Immediately place into capsule applicator and click trigger until paste is seen through the nozzle.





Extrude Riva Light Cure/HV in increments of no more than 2mm into cavity.





Light cure each increment for 20 seconds.



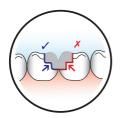


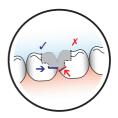
Final finishing under water spray can begin immediately after light curing.



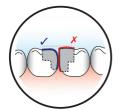
## | CLASS II CAVITY | Preparation and | restoration guide

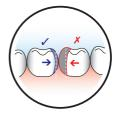
Rounded internal angles and horizontal gingival wall.





No over contours.





Rounded external contour, from 1 to 1.5mm away from cusp peaks.

